How to pay for your purchases via Rely Installment or Rely PayLater

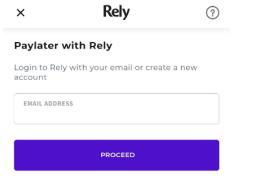
Step 1:

Select "Rely Installment" or "Rely PayLater" as the payment method during checkout at participating merchants



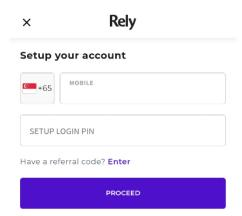
Step 2:

Provide your email address (For new to Rely customers)



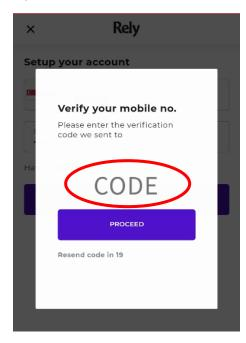
Step 3:

Provide your mobile number and create login PIN to set up your Rely account (For new to Rely customers)

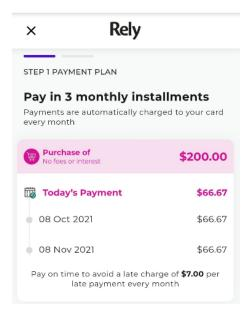


Step 4:

Input verification code sent to mobile number



Step 5: View your instalment breakdown and input payment details



Full Legal Name	
Date of Birth (dd-mm-y	ууу)
NRIC	
Card number	MM / YY

Step 6: Confirm your payment details (using Maybank Debit Card) and click "Proceed"

weeks	
Purchase of He fees or interest.	\$51.99
Today's Payment	\$13.00
8 18 Sep 2021	\$13.00
02 Oct 2021	\$13.00
0 16 Oct 2021	\$13.00
Pay on time to avoid a late payment ev	
STEP 2 PAYMENT METHOD	
5526 30	02/25
Agreement, Terms at	

Note:

- The first 500 cardmembers who are eligible for the S\$20 OFF will receive a SMS notification from Rely The S\$20 will be offset from the last instalment amount for eligible cardmembers ٠
- ٠